ACCESSORIES







Fasteners

PMI has a variety of Fasteners and Connectors for any application. Euro-Bolts, Spiral Cam Connectors, Screws and Sleeves - we have your solution!

Shelf Supports

Assorted styles and finishes of Shelf Supports are in stock to complete your project, in die-cast and nylon.

ACCESSORIES

Wooden Dowels

Top quality European beech hardwood dowels and pressed birch dowels.
We have both raw and pre-glued to best fit your needs.

Our wood dowels for mechanical insertion are individually calibrated and are a Grade A selection.

Miscellaneous


We offer various Hinges, Dowels and Spacers, along with many other complimentary items, to complete your product installations.

Inquiries welcome! Feel free to give us a call Toll Free at 1-800-222-6941.

TABLE OF CONTENT

- 02 PRODUCT INFORMATION
- 08 HINGES & PISTONS
- 13 DRAWER ACCESSORIES
- 17 MISCELLANEOUS

- 04 FASTENERS
- 10 SHELF SUPPORTS
- 16 WOOD DOWELS
- 18 MATS



DELTA HINGE

Page 8

CONTACT INFO

1255 South Park Dr. Kernersville, NC 27284 USA Tel. 336-996-7774 Fax 336-996-1812

E-mail: info@petermeier.com

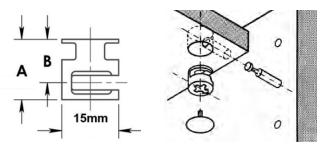
www.petermeier.com



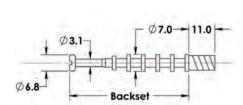


SUPRA 15/16

- \cdot For 16mm (5/8") or 19mm (3/4") panel thickness
- · 1,000 per box



Description	Item Number	"A"	"B"	Finish
Supra Cam 15/16	02.9370.000	12.50mm	8mm	Zinc



Item Number

02.7089.001.30

STEEL COLD FORMED EURO-BOLT

Overall Length

45mm

· For 5mm holes with cross slot

Finish

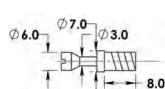
Zinc

· 1,000 per box



Description

Euro-Bolt



EU	R	D -	В	0	Ľ	1
----	---	------------	---	---	---	---

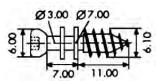
Backset

34mm

- · Cross Slot
- · For 5mm hole
- · 1,000 per box

Description	Item Number	Length	Finish
Euro-Bolt, 8mm	02.7124.000.7.8	8mm	Steel





EURO-BOLT

- · Cold-formed with Phillips drive
- · For 5mm hole
- · 5,000 per box

Description	Item Number	Length	Finish
Euro-Bolt, 11mm	02.7126.000.7.0	11mm	Zinc

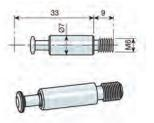




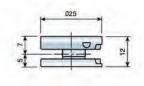


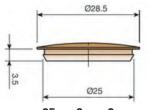
25MM (1") SPIRAL CAM CONNECTOR

- · The perfect solution for heavy loads
- · Eliminates loosening due to vibration
- · For panel thickness of 15mm-19mm (5/8"-3/4")
- For plastic cover caps, additional drilling depth of 3.5mm required
- · 5mm hex key needed (sold separately)











520.133.036

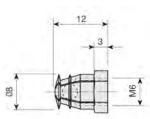
16.0D.0508M

511.525.033

25mm Cover Caps

Description	Item Number	Diameter	Quantity	Finish
Spiral Cam	511.525.033	12mm x 25mm	100	Zinc
Connecting Rod	520.133.036	M6 x 33mm	100	Zinc
Cover Cap, White	530.400.006	25mm	100	White
Cover Cap, Brown	530.400.010	25mm	100	Brown
D-Insert	16.OD.0508M	M6 x 15mm	100	Zinc



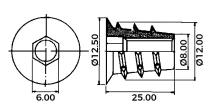


EXPANDING NUT M6

- · Expanding nut
- · 100 per bag

Description	Item Number	Length	Finish
Expanding Brass Nut, M6	944.112.105	12mm	Brass





D-INSERT

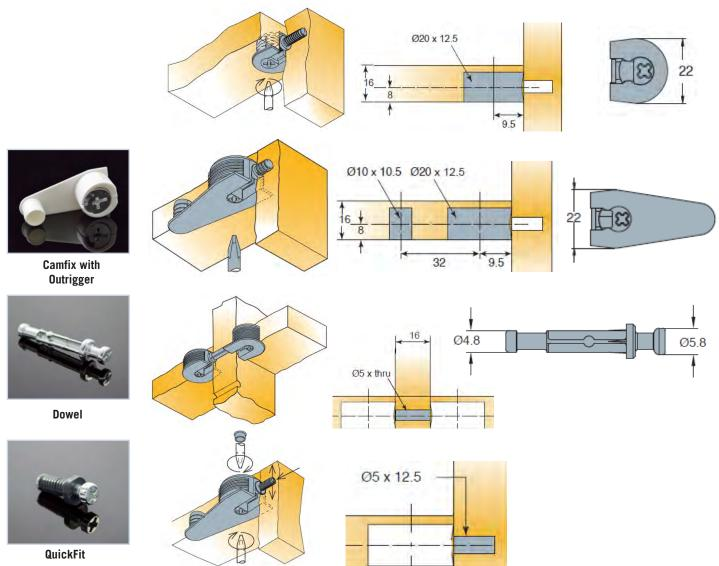
- · Screw-in
- · 1/4-20mm thread
- · Ø8.7mm-Ø9.0mm hole
- · With flange
- · 2,000 per box

Description	Item Number	Length	Finish
D-Insert	16.OD.0209	25mm	Zinc



CAMFIX EXPANSION SYSTEM

- · For panel thickness 15/16mm
- · Strong vibration proof connection
- · Quickfit and double end dowel compatible



Description	Item Number	Size	Finish	Packing
Camfix	006383.877.001	16mm	White	2,500
Camfix with Outrigger	006439.877.001	16mm	White	1,250
Quickfit	006408.880.001	5mm x 12.5mm	Dark Grey	5,000
Dowel Double End	006416.885.001	19mm	Zinc	1,250

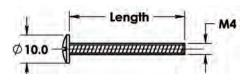


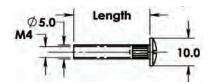




CONNECTING SCREW & SLEEVE, M4

- · With combi-slot head
- · For 16mm or 19mm panel thickness
- · For 5mm hole





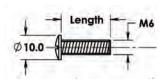
Description	Item Number	Length	Finish	Packing
Connecting Screw, M4	02.7401.104.M4x15	15mm	Nickel	1,000
Connecting Screw, M4	02.7401.104.M4x20	20mm	Nickel	1,000
Connecting Screw, M4	02.7401.104.M4x25	25mm	Nickel	1,000
Metal Sleeve, M4	02.7493.104.5x27	27mm	Nickel	2,000
Metal Sleeve, M4	02.7493.104.5x35	35mm	Nickel	2,000

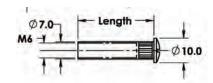




CONNECTING SCREW & SLEEVE, M6

- · With combi-slot head
- · For 16mm or 19mm panel thickness
- · For 8mm hole
- · 1,500 per box

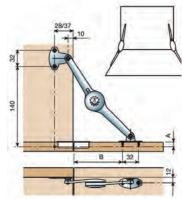




Description	Item Number	Length	Finish
Connecting Screw, M6	02.7402.104.M6x14	14mm	Nickel
Connecting Screw, M6	02.7402.104.M6.20	20mm	Nickel
Metal Sleeve, M6	02.7494.104.M6X25	25mm	Nickel
Metal Sleeve, M6	02.7494.104.M6X31	31mm	Nickel

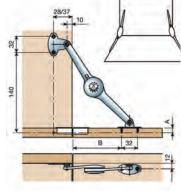


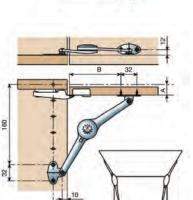


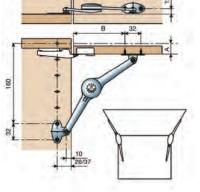






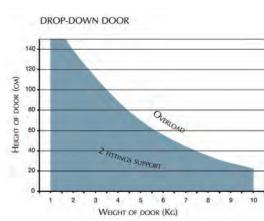


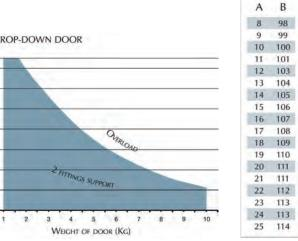


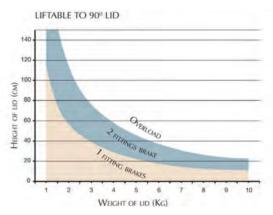


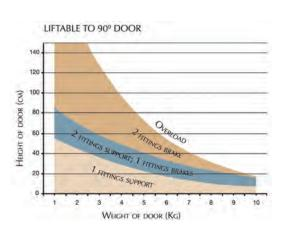
MULTI-PURPOSE DELTA HINGE

- · Lift-up or drop-down hinged doors and lids
- · Adjustable hold positions
- · Unique design offers stylish lines and reliability
- · Includes: hinge, brackets, screws and hex key
- · Sold Individually or 100 per box









9	91
10	92
11	93
12	95
13	96
14	97
15	98
16	99
17	100
18	101
19	102
20	103
21	103
22	104
23	105
24	105
25	106

B A 8 90

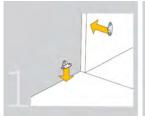
Description	Item Number	Finish
DELTA Hinge Complete Set (Polybag)	810.100.060	Nickel

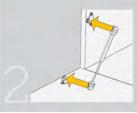




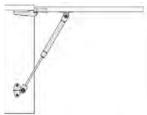
GAS PISTON

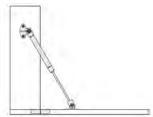
- · Lift-up or drop-down piston
- · For wooden or aluminum doors
- · Includes: Piston, bracket, and screws
- · 20 per box









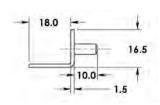


Description	Item Number	Force (Kg.)	Finish
Gas Piston, Polybag	804.306.101	6	Silver
Gas Piston, Polybag	804.310.102	10	Silver
Gas Piston, Polybag	804.315.105	15	Silver







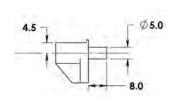


L-SHAPE SHELF SUPPORT

- · White hole for securing screw
- · 2,500 per box

Description	Item Number	Peg Size	Finish
L-shape Shelf Support	02.7859.104	1/4"	Nickel
L-shape Shelf Support	02.7860.104	5mm	Nickel



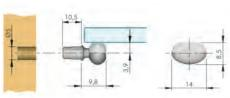


PLASTIC SHELF SUPPORT

- · With steel pin
- · 5mm peg
- · 5,000 per box

Description	Item Number	Finish
Plastic Shelf Support	02.7855.700.5	Clear
Plastic Shelf Support	02.7854.680.5	White





DREAM GLASS SHELF SUPPORT

- · Slip-resistant, neoprene top surface
- · Ribbed peg for tight fit
- · 5mm peg
- · 1,000 per box

Description	Item Number	Finish
DREAM Glass Shelf Support	02.7850.101	Clear



Nickel



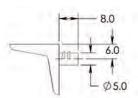
DIE-CAST SHELF SUPPORT, 2 PEG

- · Standard or slim versions available
- · Die-cast nickel plated
- · 5mm peg
- · 1,000 per box

POT Ø 5 HOIE	Standard Slim			
Description		Item Number	Туре	Finish
Die-cast Shelf Support		02.7875.104	Standard	Nickel

02.7923.104





Die-cast Shelf Support

DIE-CAST SHELF SUPPORT, 1 PEG

Slim

- · Die-cast nickel plated
- · 5mm peg
- · 1,000 per box

Description	Item Number	Finish
Die-cast Shelf Support	02.7879.104	Nickel





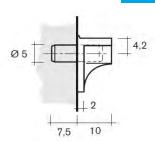
HIGH-BACK SHELF SUPPORT, PLASTIC

- · With steel pin
- · 5mm peg
- · 1,000 per box

Description	Item Number	Finish
High-Back Shelf Support	02.7859.700.5	Clear



SHELF SUPPORT - STEEL PIN

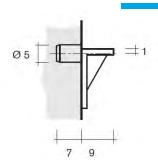


- · 5mm Steel Pin
- · 1000 per bag

Description	Item Number	Finish
Nylon Shelf Support 5mm	27006226	White
Nylon Shelf Support 5mm	27006141	Beige
Nylon Shelf Support 5mm	27000611	Clear
Nylon Shelf Support 5mm	27006317	Brown



SHELF SUPPORT



- · With supporting surface
- · 1000 per bag

Description	Item Number	Finish
Nylon Shelf Support 5mm	27005926	White





INDAMATIC SOFT CLOSE FOR WOODEN DRAWERS

- NEW and Improved Easier production installation and after-market retrofit
- No measuring required, the soft close or bracket mount on top of the profile
- · Cushioned device for self-closing runner, universal
- · Each unit consists of one soft close and one bracket
- · Also available for single-wall drawers with a different bracket
- · Instruction sheet included
- · 20 sets per box, packaged in BULK or in individual POLYBACS



SOFT CLOSE FOR FACE FRAME DRAWERS

795.070.146



INDAmatic Soft Close Side Mount for Wooden Drawers



· Special design for face frame drawers

Grey

· Will work with frameless drawers

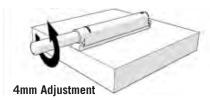
1 Polybagged Set

- · Quick and easy installation
- · 100 per box

Description	Item Number	Finish
Soft Close for Face Frame Drawers	973.OM99.380.K2	Grey

1-800-222-6941 www.petermeier.com









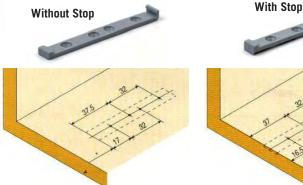
Clip the body to the front of the base plate.

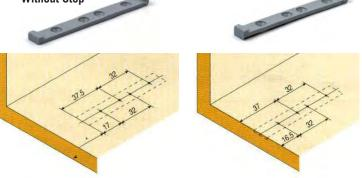


Press the body onto the back of the base plate until in place.

IMPULSE PUSH-LATCH SYSTEM

- · Magnetic option for doors and drawer fronts
- · Minimizes the gap between door and cabinet
- · Embedded fitting
- · A simple push allows easy opening
- · 20mm-40mm extension w/ 4mm adjustment
- · 100 per box

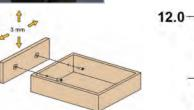




Description	Item Number	Finish
IMPULSE Latch 20mm	213.820.316	Grey
IMPULSE Latch 40mm	213.840.314	Grey
Base Plate with Stop	214.100.316	Grey
Base Plate without Stop	214.200.313	Grey
Polybag 2 sets 20mm + Base Plate with Stop + Strike Plate	400-820	Grey
Polybag 2 sets 40mm + Base Plate with Stop + Strike Plate	400-840	Grey

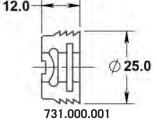


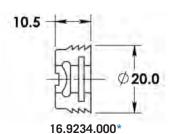




DRAWER FRONT CENTERING SYSTEM

- · The perfect solution for centering drawer fronts
- · 1,000 per box





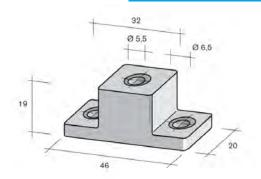
*8/32" screws required (not included)

Description	Item Number	Dimensions	Finish
Drawer Front Adjuster	16.9234.000	10.5mm x 20mm	White
Drawer Front Adjuster	731.000.001	12mm x 25mm	White
Fixing Screw	957.022.032	M4 x 22mm	Zinc





SLIDE SPACER



- · 19mm Height
- · 1,300 per bag

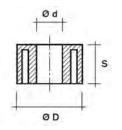
Description	Item Number	Finish
Slide Spacer 19mm	29093192	Natural





D	S	d
15mm	13mm	6.6mm
15mm	3mm	6.4mm

SLIDE SPACER

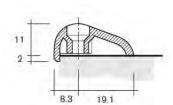


· 1,000 per bag

Description	Item Number Size		Finish
Slide Spacer	27000292	13mm x Ø15mm	White
Slide Spacer	27000452	3mm x Ø15mm	White







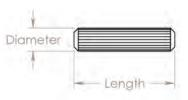
- **DOOR PROTECTOR**
 - · 4mm screw hole
 - · Screw not included
 - · 1,000 per bag

Description	Item Number	Finish
Door Protector	27013946	White
Door Protector	27013941	Beige



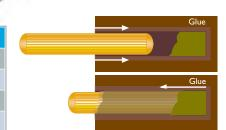
WOOD DOWELS, BEECH HARDWOOD

- · Fluted design
- · Made from European beech hardwood
- · Individually calibrated
- · Precision sorted in Germany
- · Grade A selection
- · Rated for over 300 lbs. when tested
- · Available in Raw and Pre-glued



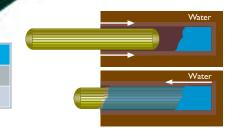
Raw Wood Dowels

Description	Item Number	Diameter	Length	Quantity
Raw Dowel, Beech	08.7850.6x25	6	25	21,600
Raw Dowel, Beech	08.7850.6x30	6	30	14,000
Raw Dowel, Beech	08.7850.8x30	8	30	10,000
Raw Dowel, Beech	08.7850.8x35	8	35	8,420



Pre-Glued Wood Dowels

Description		Item Number	Diameter	Length	Quantity
	Pre-glued Dowel, Beech	08.7860.8x30	8	30	8,000
	Pre-glued Dowel, Beech	08.7860.8x35	8	35	7,000





WOOD DOWELS, PRESSED BIRCH

- 38% higher pull strength than the standard multi-grooved beech dowels
- Individually calibrated and designed for use in dowel insertion machines
- · Precision sorted in Germany
- · Grade A selection
- · Rated for over 460 lbs, when tested
- · Available in Raw and Pre-glued

Wood Dowels for Machine Insertion

Description	Item Number	Diameter	Length	Quantity
Raw Dowel, Birch	08.7870.8x30	8	30	10,000
Pre-glued Dowel, Birch	08.7880.8x30	8	30	8,000







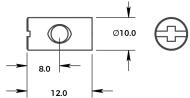
EURO-SCREW - 7MM, 8MM, 9MM HEADS

- 7mm and 8mm screws have countersunk head with Pozi/Phillips drive
- 9mm screws have pan head with Pozi/Phillips drive
- · For 5mm hole
- · 1,000 per box

Description	Item Number	Head	Length	Finish
Euro-Screw, Countersunk	02.7472.104.6.3x11	7mm	6.3 x 11mm	Nickel
Euro-Screw, Countersunk	02.7470.104.6.3x13	8mm	6.3 x 13mm	Nickel
Euro-Screw, Phillips Drive	02.7460.104.13	9mm	6.3 x 13mm	Nickel
Euro-Screw, Phillips Drive	02.7460.104.16	9mm	6.3 x 16mm	Nickel



CROSS DOWEL

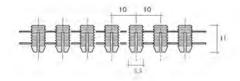


- · 1/4x20 Thread
- · 1,000 per bag

Description	Item Number	Finish
Cross Dowel - Type JRN	16.JRN.0100.001	Zinc



EXPANDING DOWEL



- · Without collar
- · 20 Piece magazine clip
- · 2,000 per bag

Description	Item Number	Finish
Dowel, 5mm Hole for Wood Screw	27010502	Clear



COVER CAP

d	D	L	
5mm	13mm	5mm	•
8mm	13mm	5mm	1,000 per bag
10mm	15mm	5.5mm	1.1

Description	Item Number	Finish
Cover Cap for 5mm Hole	27002406	White
Cover Cap for 8mm Hole	27002746	White
Cover Cap for 10mm Hole	27003216	White



NAIL GLIDES

- · Nail length 3/4" (18mm)
- · White finish, Nylon
- · 1,000 per box


Description	Item Number Base Diameter		Finish
Nail Glide	21.53813.680	5/8"	White



DIAMOND PLATE DESIGN NON-SLIP MAT

- Cut sheets available in 524 x 915mm (20-5/8" x 36")
- · Material thickness: 1.1 mm (3/64")
- · Custom sizes available by special order
- · Sold individually

Description	Item Number	Sheet Size	Finish
Diamond Plate Non-Slip Mat	166-2036-GRY	524mm x 915mm	Grey




PRISMA DESIGN NON-SLIP MAT & ROLL

- · Cut sheets available in 534 x 915mm (21" x 36")
- · Material thickness: 1.4mm (.05")
- · Rolls available in 534 x 10,000mm (21" x 32' 9")
- · Material thickness: 1.3mm (.04")
- · Custom sizes available by special order
- · Sold individually

Description	Item Number Size		Finish
Prisma Non-Slip Sheet	160-2136-BLK	534mm x 915mm	Black
Prisma Non-Slip Sheet	160-2136-CHL*	534mm x 915mm	Charcoal
Prisma Non-Slip Sheet	160-2136-SIL	534mm x 915mm	Silver

* Special Order Color / Item






MODERN DESIGN NON-SLIP ROLL

- Rolls available in 534 x 10,000mm (21" x 32' 9")
- · Material thickness: 1.6mm (.06")
- · Custom sizes available by special order
- · Sold individually

Description	Item Number Roll Size		Finish
Modern Non-Slip Roll	161-21RL-BLK	534mm x 10,000mm	Black
Modern Non-Slip Roll	161-21RL-CHL*	534mm x 10,000mm	Charcoal
Modern Non-Slip Roll	161-21RL-SIL	534mm x 10,000mm	Silver

* Special Order Color / Item





AQUA DESIGN UNDER-SINK DRIP MAT

- Designed to protect sink cabinet from water damage or leaking liquids
- · 600 x 1,041 mm (23-5/8" x 41")
- · Can be cut-to-size
- · Material thickness: 2.2 mm (.09")
- Unique dimple design collects up to 6 liters
 (1.5 gallons) of water per m2
- · Sold individually

Description	Item Number	Sheet Size	Finish
Aqua Under-Sink Drip Mat	163-2441-HM	600mm x 1,041mm	Hard Rock Maple Print
Aqua Under-Sink Drip Mat	163-2441-ST	600mm x 1,041mm	Black Stainless Steel



CONTACT INFO

1255 South Park Dr. Kernersville, NC 27284 USA

Tel. 336-996-7774 Fax 336-996-1812 Toll Free 800-222-6941

E-mail: info@petermeier.com www.petermeier.com